HEALTH AND SAFETY RULES

SITE MAP



I assess and control risks before starting any task.

Rule 2

I only perform activities for which I am authorized.

Rule 3

I never override or misuse health & safety devices, and I always use the required PPE.

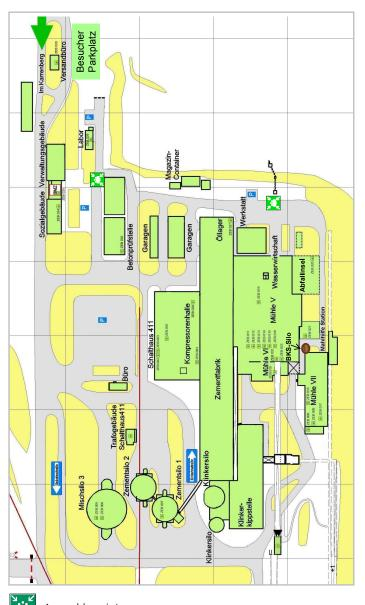
Rule 4


I do not work under the influence of alcohol or drugs.

Rule 5

I report all incidents.












Holcim HüttenZement GmbH Dortmund Plant Im Karrenberg 36 44329 Dortmund

www.holcim.de/dortmund Tel. +49 231 89 50 10 Fax +49 231 89 50 11 44

Work Safety in the Dortmund Plant

Holcim HüttenZement GmbH





GENERAL INFORMATION

Welcome to the Dortmund plant!

- We place great value on a tidy, clean and safe environment.
 Please observe our five basic rules.
- Please first register with your point of contact/coordinator, who is your contact person for all matters.
- Our visitor book is available in the dispatch office (plant entrance). Please sign in and sign out again at the end of your visit.
 Please sign the visitors' book only when leaving the plant.
- It is not permitted to park vehicles in the plant.
- Please use the parking lot on the left in front of the plant entrance (see map).
- Seat belts must be worn in all Holcim plants. This requirement applies to all vehicles, including trucks, wheel loaders, forklifts, etc.
- If you are carrying necessary tools in your vehicle, entry into the plant may be exceptionally allowed. You will receive permission to do so from your contact person / coordinator.
- It is strictly prohibited to bring or consume alcoholic beverages or drugs in the premises!
- Please lock the locker assigned to you please and enter your name on the label. Do not forget to remove the padlock before leaving and leave your locker clean.
- Immediately return borrowed tools after completion of your work.
- Our social room inside the administration building can be used during breakfast and lunch breaks. Please coordinate your breaks with your Holcim coordinator.
- Only persons who have been instructed are allowed to work in the plant. In addition, a general written work permit is required. Your contact person / coordinator will issue this together with you and will receive the approval for your activity from the shift supervisor. Only then you may you take up your work.
- The occupational safety instructions of our coordinators and supervisors must be followed.

SAFETY INSTRUCTIONS I

- When working, wear the prescribed personal protective equipment (helmet, safety shoes (ankle high S3), safety glasses, safety clothing, for example high visibility vest). According to the tasks to be undertaken, additional PPE can be required, such as wearing a dust mask.
- Learn about the occupational safety rules at the plant, for example, always use the handrail when climbing stairs.
- Observe the absolute smoking ban in the designated areas, particularly in the area of the lignite silos.
- Our H&S Manager Bernd Culemann (tel. +49 151 12 53 50 81) or your Holcim coordinator is available to provide information at any time.
- Before starting work, learn about the safety devices such as fire extinguishers, first aid kits, emergency exits, phones, etc.
- Check scaffolding for visible defects before use. Scaffolding
 with safety defects may not be used. Inform your coordinator
 about defective scaffolding. It is prohibited to independently
 make changes to the scaffolding.
- Perform cleaning, maintenance and repairs of machines and equipment only when they have come to a standstill and have been cleared (all dangerous types of energy have been switched off and secured against re-activation). To do this, you must secure yourself with a padlock (green) provided by us.
 Your point of contact/coordinator will instruct you comprehensively.
- Work at an unsecured height of 1.80 m may only be performed with appropriate safeguards (e.g. PPE against falls from a height, scaffolding, mobile work platform or similar). If PPE against falls must be used, e.g. when setting up a scaffold or working in mobile platforms, a permit for working at heights must be filled out.
- Work in confined spaces may only be performed if a written permit has been issued and a standby person is available.
 Depending on the task, additional permits may be required.

SAFETY INSTRUCTIONS II

- Work on the electrical equipment may only be carried out by qualified electricians.
- All plant vehicles (e.g. forklift trucks) may only be operated by company employees. Exceptions to this rule must be granted in writing.
- A maximum speed of 20 km/h is allowed on the plant premises.
- You can reach the forklift driver assigned to you via your contact person / coordinator.
- Always keep pathways clear and immediately eliminate tripping hazards. Keep switching equipment, fire extinguishers and escape routes clear! Ceiling vents must be secured so that they are protected against collapsing. Warning tape is not a permissible barrier against fall hazards, e.g. ceiling openings. Only fixed barriers are allowed here, such as warning beacons.
- Unauthorized driving and riding on vehicles is not permitted.
- Welding and fire work require a permit. Please take into account that fire detectors have been installed in the Dortmund plant. These must be activated if necessary. To do this, consult your contact person / coordinator.
- Defective tools, equipment and work equipment must be replaced immediately.
- Follow the operating instructions (hazardous substances etc.).
- After completion of your work, make sure that all safety devices are correctly installed.
- At the end of your work, please clean up your area and dispose of your waste (ensure that waste is separated).

FIRST AID, ACCIDENT AND RULES OF CONDUCT

- Keep calm
- Secure accident site
- Provide first aid to the injured
- Make emergency call (see emergency numbers)
 - o Where is the accident?
 - o What happened?
 - o How many injured?
 - o What injuries?
 - o Wait for questions!
- Provide first aid
- Inform the emergency services
- Immediately inform superiors and the Holcim coordinator

Emergency numbers Dortmund plant:

Emergency call via plant network
 Emergency call
 TKS area number
 B 900

